


**FLAVONOID COMPOUND FROM DICHLOROMETHANE  
EXTRACT OF *Crinum amabile* Donn. LEAVES**

**Undergraduate Thesis**

**Submitted as a requirement for submission of the final project to achieve an  
undergraduate degree in the Department of Chemistry**



**By:**

**Andika Wahyu Afrianto**

**15630015**

**DEPARTMENT OF CHEMISTRY  
FACULTY OF SCIENCE AND TECHNOLOGY  
STATE ISLAMIC UNIVERSITY (UIN) SUNAN KALIJAGA  
YOGYAKARTA**

**2019**



KEMENTERIAN AGAMA  
UNIVERSITAS ISLAM NEGERI SUNAN KALIJAGA  
FAKULTAS SAINS DAN TEKNOLOGI  
Jl. Marsda Adisucipto Telp. (0274) 540971 Fax. (0274) 519739 Yogyakarta 55281

## PENGESAHAN TUGAS AKHIR

Nomor : B-4213/Un.02/DST/PP.00.9/09/2019


Tugas Akhir dengan judul : Flavonoid Compound From Dichloromethane Extract of *Crinum amabile* Donn, Leaves  
yang dipersiapkan dan disusun oleh:

Nama : ANDIKA WAHYU AFRIANTO  
Nomor Induk Mahasiswa : 15630015  
Telah diujikan pada : Selasa, 10 September 2019  
Nilai ujian Tugas Akhir : A

dinyatakan telah diterima oleh Fakultas Sains dan Teknologi UIN Sunan Kalijaga Yogyakarta

### TIM UJIAN TUGAS AKHIR


Ketua Sidang

  
Sudarlin, M.Si.  
NIP. 19850611 201503 1 002

Penguji I

  
Dr. Esti Wahyu Widowati, M.Si.  
NIP. 19760830 200312 2 001

Penguji II

  
Dr. Susy Yunita Prabawati, M.Si.  
NIP. 19760621 199903 2 005

Yogyakarta, 10 September 2019  
UIN Sunan Kalijaga  
Fakultas Sains dan Teknologi





## SURAT PERSETUJUAN SKRIPSI/TUGAS AKHIR

Hal : Persetujuan Skripsi / Tugas Akhir

Lamp :

Kepada

Yth. Dekan Fakultas Sains dan Teknologi

UIN Sunan Kalijaga Yogyakarta

di Yogyakarta

*Azzalamu'alaikum wr. wb.*

Setelah membaca, meneliti, memberikan petunjuk dan mengoreksi serta mengadakan perbaikan seperlunya, maka kami selaku pembimbing berpendapat bahwa skripsi Saudara:

Nama : Andika Wahyu Afrianto

NIM : 15630015

Judul Skripsi : Flavonoid Compound from dichloromethane extract of *Cinnamomum amabile* Donn. leaves

sudah dapat diajukan kembali kepada Program Studi Kimia Fakultas Sains dan Teknologi UIN Sunan Kalijaga Yogyakarta sebagai salah satu syarat untuk memperoleh gelar Sarjana Strata Satu dalam Program Studi Kimia.

Dengan ini kami berharap agar skripsi/tugas akhir Saudara tersebut di atas dapat segera dimunaqsyahkan. Atas perhatiannya kami ucapkan terima kasih.

*Wassalamu'alaikum wr. wb.*

Yogyakarta, September 2019

Pembimbing

Sudarlin, M.Si.

NIP. 19850611 201503 1 002

## NOTA DINAS KONSULTASI

Hal : Persetujuan Skripsi / Tugas Akhir

Kepada  
Yth. Dekan Fakultas Sains dan Teknologi  
UIN Sunan Kalijaga Yogyakarta  
di Yogyakarta

*Assalamu 'alaikum wr. wb.*

Setelah membaca, meneliti, memberikan petunjuk dan mengoreksi serta mengadakan perbaikan seperlunya, maka kami berpendapat bahwa skripsi Saudara:

Nama : Andika Wahyu Afrianto  
NIM : 15630015  
Judul Skripsi : Flavonoid Compound from Dichloromethane Extract of *Crinum amabile* Donn. Leaves

sudah benar dan sesuai ketentuan sebagai salah satu syarat memperoleh gelar Sarjana Strata Satu dalam bidang Kimia.

Demikian kami sampaikan. Atas perhatiannya, kami ucapkan terimakasih

*Wassalamu 'alaikum wr. wb.*

Yogyakarta, 25 September 2019  
Konsultan



Dr. Esti Wahyu Widowati, M. Si

NIP: 19760830 200312 2 001



## NOTA DINAS KONSULTASI

Hal : Persetujuan Skripsi / Tugas Akhir

Kepada

Yth. Dekan Fakultas Sains dan Teknologi  
UIN Sunan Kalijaga Yogyakarta  
di Yogyakarta

*Assalamu'alaikum wr. wb.*

Setelah membaca, meneliti, memberikan petunjuk dan mengoreksi serta mengadakan perbaikan seperlunya, maka kami berpendapat bahwa skripsi Saudara:

Nama : Andika Wahyu Afrianto  
NIM : 15630015  
Judul Skripsi : Flavonoid Compound from Dichloromethane Extract of *Crinum amabile* Donn. Leaves


sudah benar dan sesuai ketentuan sebagai salah satu syarat memperoleh gelar Sarjana Strata Satu dalam bidang Kimia.

Demikian kami sampaikan. Atas perhatiannya, kami ucapkan terimakasih

*Wassalamu'alaikum wr. wb.*

Yogyakarta, 24 September 2019

Konsultan



Dr. Susy Yunita Prabawati, M.Si.

NIP: 19760621 199903 2 005

## **LETTER OF AGREEMENT**

This letter to declare that

Student's name : Andika Wahyu Afrianto  
PSU ID : 6110000057  
Department : Chemistry  
Faculty : Science, Prince of Songkla University

This student has conducted a research in Student Mobility Program (25<sup>th</sup> Jan – 14<sup>th</sup> May 2019) with topic

**“Chemical Constituent from the Leaves of *Crinum amabile* Donn.”**

As his Advisor, I give permission for this student to use the contents of the project result for completing his undergraduate program in Sunan Kalijaga State Islamic University.

Advisor

*Kanda Panthong*

---

Assoc. Prof. Dr. Kanda Panthong

## SURAT PERNYATAAN KEASLIAN SKRIPSI

Yang bertandatangan dibawah ini :

Nama : Andika Wahyu Afrianto  
NIM : 15630015  
Jurusan : Kimia  
Fakultas : Sains dan Teknologi

Menyatakan bahwa skripsi yang berjudul **“Flavonoid Compound from Dichloromethane Extract of *Crinum amabile* Donn. Leaves”** merupakan hasil penelitian saya sendiri, tidak terdapat karya yang pernah diajukan untuk memperoleh gelar kesarjanaan disuatu Perguruan Tinggi, dan sepanjang pengetahuan saya juga tidak terdapat karya atau pendapat yang pernah ditulis atau diterbitkan orang lain, kecuali secara tertulis diacu dalam naskah ini dan disebutkan dalam daftar pustaka.

Yogyakarta Septemberi 2019



Andika Wahyu Afrianto  
NIM 15630015

## MOTTO

“If you want to live with happy life, tie it to a goal, not to other people or objects”

-Albert Einstein

“Life is for dreaming, praying, and trying to be better in the world and prepare for  
the dayafter”

-Andika Wahyu Afrianto

“DREAM, BELIEVE, AND MAKE IT HAPPEN”

-AGNEZ MO



## **PAGE OF DEDICATION**

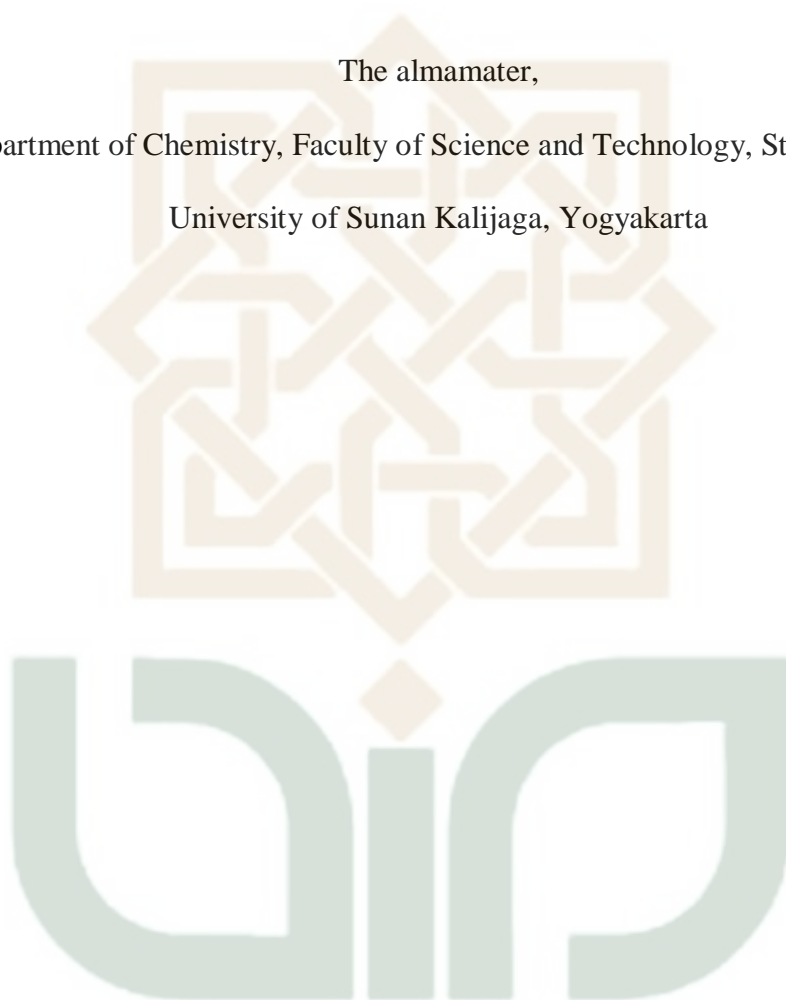
With the gratitude to Allah SWT and shalawat with greetings to The Prophet

Muhammad SAW, I dedicate this bachelor thesis to:

The almamater,

Department of Chemistry, Faculty of Science and Technology, State Islamic

University of Sunan Kalijaga, Yogyakarta



## PREFACE

In the name of Allah, The Most Merciful and The Most Beneficent. Praise and thanks for the presence of Allah SWT who has given me a healthy favor and knowledges until I can finish my study with the ease and fluency. Shalawat and greetings to The Prophet Muhammad SAW who had been bringing humans from darkest era to the era with full of knowledge. Alhamdulillah, the research with the tittle “Flavonoid Compound from dichloromethane Extract of *Crinum amabile* Donn. Leaves” can be resolved as one of the terms to get a bachelor’s degree in chemistry science.

Thank you to everyone who had been giving me a support, motivation, and help in every step I did until this thesis finishes. The gratitude given to:

1. Prof. Drs. K.H. Yudian Wahyudi, M.A., Ph.D. as a President of State Islamic University of Sunan Kalijaga, Yogyakarta, Indonesia.
2. Dr. Murtono, M.Si., as a Dean of Faculty of Science and Technology, State Islamic University of Sunan Kalijaga, Yogyakarta. Indonesia.
3. Assoc. Prof. Dr. Anchana Prathep as a Dean of Faculty of Science, Prince of Songkla University, Hat Yai, Thailand.
4. Dr. Susy Yunita Prabawati, M.Si., as a Head of Department of Chemistry, Faculty of Science and Technology, State Islamic University of Sunan Kalijaga.
5. Dr. Walailak Puetpaiboon as a Head of Department of Chemistry, Faculty of Science, Prince of Songkla University.
6. Mr. Sudarlin, M.Si., as an advisor from State Islamic University of Sunan Kalijaga who had been giving me a support and good motivation to work with this thesis until it done.
7. Assoc. Prof. Dr. Kanda Panthong as an advisor from Prince of Songkla University who had been allowing me to work with her project, always lead and teach me the chromatography techniques with her patience.
8. All of the lecturers in the Department of Chemistry, State Islamic University of Sunan Kalijaga who always teach me with all of their kindness.

9. Mr. Parjimin and Mrs. Sugirah Iriyanti, my beloved parents, who never tired to give me a support in everywhere I am.
10. Mrs. Arlita Kurnia Indrianti, my beloved sister who always stays with me and cheer me up when I was in a bad condition.
11. All of Alkena Project members, Miss. Dini Setiahati, Miss. Ayu Hidayatus Sholikhah, Mr. Yoga Saputra, and Miss. Lia Anggraeni. Thanks for being my soulmates here and always accompany me from we was a freshman student until graduated.
12. All of the Energy's Research Group, Mr. Hidayatullah Putra, Mr. Anggit Nugroho, Mr. Fikri Fahmi, and Miss. Dhea Wiegya. Thanks for being my research partners and sharing the knowledges with me.
13. All of the members of CH 422 in PSU's chemistry laboratory, Mr. Muhammadsukree Karena, Mr. Reduwan Lehnu, Miss. Tiwaporn Mudsoh, and Miss. Mareena Daus. You guys were my greatest Thai friends ever. Thanks for every help you gave to me.
14. Miss. Syafriyanti Annur and Miss. Sintia Ainus Sofa, my surviving partners in PSU, Thailand. Thanks for always beside me and accompany me to work with this project until midnight.
15. All of the Sirarom Mansion members who always make my mood better.
16. All of the KALIUM (Kimia Angkatan Liumabelas) members. Thanks for always together and being the greatest mates.
17. All of the Indonesian Chemistry Student at PSU. Thanks for helping me to survive there.

For the sake of the perfection, the author is looking forward to suggestions that can make it better. The author hopes that this thesis can be useful to develop the chemistry science.

Yogyakarta, 20<sup>th</sup> August 2019

Author

## LIST OF CONTENTS

PAGE OF TITTLE .....	i
PENGESAHAN TUGAS AKHIR.....	ii
SURAT PERSETUJUAN SKRIPSI/TUGAS AKHIR.....	iii
NOTA DINAS KONSULTASI.....	iv
NOTA DINAS KONSULTASI.....	v
LETTER OF AGREEMENT .....	vi
SURAT PERNYATAAN KEASLIAN SKRIPSI .....	vii
MOTTO.....	viii
PAGE OF DEDICATION.....	ix
PREFACE .....	x
LIST OF CONTENTS .....	xii
LIST OF FIGURES .....	xiv
LIST OF TABLES.....	xv
LIST OF ATTACHMENTS.....	xvi
ABSTRACT .....	xvii
ABSTRAK .....	xviii
CHAPTER I INTRODUCTION .....	1
A. Research Background.....	1
B. Scopes.....	3
C. Objectives .....	4
CHAPTER II LITERATURE REVIEW.....	5
A. Research of <i>Crinum</i> Genus.....	5
B. <i>Crinum amabile</i> Donn. ....	6
C. Flavonoid .....	8
D. Chromatography.....	11
E. Crystallization and Recrystallization .....	17
F. Nuclear Magnetic Resonance .....	18
G. Hypothesis .....	20
CHAPTER III RESEARCH METHODOLOGY .....	21
A. Time and Place.....	21
B. Materials and Chemicals .....	21
C. Experimental Procedures.....	21
1. Separation of Isolated <i>Crinum amabile</i> Donn. ....	21
2. Characterization of Pure Compound.....	23
3. Separation Process .....	23
a) PL-A3.....	23
b) PL-A4.....	23
c) PL-A5.....	24
d) PL-A6.....	24
e) PL-A7.....	24
f) PL-A8.....	25

g) PL-A9.....	25
CHAPTER IV RESULTS AND DISCUSSION .....	26
A. Separation Process .....	26
1. Separation of PL-A3 .....	26
2. Separation of PL-A4 .....	28
3. Separation of PL-A5 .....	29
4. Separation of PL-A6 .....	31
5. Separation of PL-A7 .....	32
6. Separation of PL-A8 .....	33
7. Separation of PL-A9 .....	34
B. Chemical Constituent in <i>Crinum amabile</i> Donn.....	35
1. Characterization of PL-A6-F3 .....	35
2. Characterization of PL-A6-F4 .....	37
C. Structure Elucidation of 4-Hydroxy-7-methoxyflavan .....	37
CHAPTER V CONCLUSION AND RECOMMENDATION .....	43
A. Conclusion .....	43
B. Recommendation .....	43
REFERENCES .....	44
ATTACHMENTS.....	47



## LIST OF FIGURES

Fig. 2.1 Structure of lycorine (1), crinamabine (2), 4a-dehydroxycrinamabine (3), buphanisine (4), ambelline (5), flexinine (6), and augustine (7).....	5
Fig. 2.2 <i>Crinum amabile</i> Donn, (A) habit of flower; (B) pollen; (C) ovary; (D) bract .....	7
Fig. 2.3 Alkaloids structure of <i>Crinum amabile</i> Donn. ....	7
Fig. 2.4 The Structure of (1) Flavonoid, (2) Isoflavonoid, and (3) Neoflavonoid ..	8
Fig. 2.5 Structures of Aglycones .....	9
Fig. 2.6 Structures of Glycosides.....	9
Fig. 2.7 Structures of Biflavonoids .....	10
Fig. 2.8 Structure of Gel Silica .....	12
Fig. 2.9 The Structure of Sephadex LH-20 .....	13
Fig. 2.10 Thin Layer Chromatography Components and The Measurement of TLC in Developing Tank .....	14
Fig. 2.11 Spots of Compounds .....	16
Fig. 2.12 Schematic for Using A Mixed Solvent in Crystallization .....	18
Fig. 2.13 Schematic Diagram of NMR Spectrometer.....	19
Fig. 2.14 The Example of <sup>1</sup> H-NMR Spectrum.....	19
Fig. 4.1 The TLC Checking to Determine the Solvent Systems .....	26
Fig. 4.2 Chromatograms of PL-A3 .....	28
Fig. 4.3 TLC Checking to Determine The Solvent System .....	28
Fig. 4.4 Chromatograms of PL-A4 .....	29
Fig. 4.5 Chromatograms of PL-A5 .....	30
Fig. 4.6 Chromatograms of PL-A6 .....	31
Fig. 4.7 Chromatograms of PL-A7 .....	33
Fig. 4.8 Chromatograms of PL-A8 .....	33
Fig. 4.9 TLC Checking to determine the solvent system.....	35
Fig. 4.11 TLC comparison between PL-A6-F4.....	37
Fig. 4.12 NMR Spectra of PL-A6-F4 .....	38
Fig. 4.14 The spectra of methoxy compound .....	39
Fig. 4.15 <sup>1</sup> H-NMR spectra for other hydrogen.....	40
Fig. 4.16 Structure of 4-hydroxy-7-methoxyflavan .....	41
Fig. 4.17 Compound Structure that Shows all of the Hydrogen .....	41

## LIST OF TABLES

Table 2.1 Sequence of Eluent Polarity, Compound Elution, and Strength of Adsorbent in Chromatography .....	13
Table 2.2 Coupling constant for analyse the NMR spectrum .....	19
Table 4.1 Fractions obtained from PL-A3 by column chromatography over silica gel.....	27
Table 4.2 Fractions obtained from PL-A4 by column chromatography over silica gel.....	28
Table 4.3 Fractions obtained from PL-A5 by column chromatography over silica gel.....	30
Table 4.4 Fractions obtained from PL-A6 by column chromatography over sephadex .....	31
Table 4.5 Fractions obtained from PL-A7 by column chromatography over sephadex .....	32
Table 4.6 Fractions obtained from PL-A8 by column chromatography over silica gel.....	34
Table 4.7 NMR reference of 4-Hydroxy-7-Methoxyflavan.....	42

## LIST OF ATTACHMENTS

Attachment 1. Flow Chart of Isolation Process.....	47
Attachment 2. Determination of Rf Values.....	48
Attachment 3. NMR Analysis .....	54



## ABSTRACT

### FLAVONOID COMPOUND FROM DICHLOROMETHANE EXTRACT OF *Crinum Amabile* Donn. LEAVES

Student:

**Andika Wahyu Afrianto**  
**15630015**

Advisors:

**Sudarlin, M.Si.**  
**Assoc. Prof. Dr. Kanda Panthong**

---

Flavonoid compound was isolated from *Crinum amabile* Donn. leaves. The aims of this research were to escalate the use of *Crinum amabile* Donn. From an accessory in Thailand's annual Loy Krathong festival to be a source of natural compounds by determining the isolation methods and flavonoids that contained.

The separation of flavonoids was carried out by using chromatographic techniques to purify CH<sub>2</sub>Cl<sub>2</sub> extract of *Crinum amabile* Donn. leaves. Column chromatography with silica gel and sephadex as stationary phases, thin layer chromatography, and preparative thin layer chromatography were the chromatographic techniques used in this research. The pure compound obtained in the form of white-yellow solid with the R<sub>f</sub> value of it chromatogram is 0.44. Compound identification using <sup>1</sup>H-NMR spectrometer showed the presence of protons from the CH=CH ortho with the appearance of a doublet of doublet (dd) each having *j* values of 8.5 Hz and 8.1 Hz with chemical shifts in the range of 6.5 ppm and 7 ppm. The CH=CH ortho group with the appearance of doublet of doublet of doublet (ddd) each having *j* values 8.4 Hz and 9 Hz with chemical shifts in the range of 7.2 ppm to 7.4 ppm. The methoxy group (-OCH<sub>3</sub>) was detected on chemical shift 3.8 ppm. Spectrometries of analysis showed that flavonoid compound obtained was 4-Hydroxy-7-Methoxyflavan.

---

**Key Words:** *Crinum amabile* Donn., chromatography techniques,  
4-Hydroxy-7-Methoxyflavan

## ABSTRAK

### SENYAWA FLAVONOID DARI EKSTRAK DIKLOROMETANA DAUN *Crinum amabile* Donn.

Oleh:

**Andika Wahyu Afrianto**  
**15630015**

Pembimbing:

**Sudarlin, M.Si.**  
**Assoc. Prof. Dr. Kanda Panthong**

---

Telah dilakukan isolasi senyawa kelompok flavonoid dari daun tumbuhan *Crinum amabile* Donn. Penelitian ini bertujuan untuk meningkatkan penggunaan *Crinum amabile* Donn. dari aksesoris pada festival tahunan Loy Krathong di Thailand menjadi salah satu sumber sediaan senyawa alam dengan cara menentukan metode isolasi dan senyawa flavonoid yang terkandung didalamnya.

Pemisahan flavonoid dilakukan dengan menggunakan teknik kromatografi untuk memurnikan ekstrak  $\text{CH}_2\text{Cl}_2$  daun *Crinum amabile* Donn. Teknik kromatografi yang digunakan meliputi kromatografi kolom dengan fasa diam silika gel dan sephadex, kromatografi lapis tipis dan kromatografi lapis tipis preparatif. Senyawa murni yang diperoleh berbentuk padatan putih-kekuningan dengan nilai  $R_f$  dari kromatogramnya adalah 0.44. Hasil identifikasi senyawa dengan spektrometer  $^1\text{H-NMR}$  menunjukkan adanya proton dari gugus  $\text{CH}=\text{CH}$  orto dengan penampakan *doublet of doublet* (dd) berturut-turut memiliki harga  $j$  sebesar 8.5 Hz dan 8.1 Hz dengan pergereran kimia berada dalam kisaran 6.5 ppm dan 7 ppm. Gugus  $\text{CH}=\text{CH}$  orto dengan penampakan *doublet of doublet of doublet* (ddd) berturut-turut memiliki harga  $j$  sebesar 8.4 Hz dan 9 Hz dengan pergeseran kimia berada pada kisaran 7.2 ppm hingga 7.4 ppm. Gugus metoksi ( $-\text{OCH}_3$ ) terdeteksi pada pergeseran kimia 3.8 ppm. Hasil analisis menunjukkan bahwa senyawa flavonoid yang didapatkan adalah 4-Hidroksi-7-Metoksiflavan.

---

**Kata Kunci:** *Crinum amabile* Donn., teknik kromatografi, 4-Hidroksi-7-Metoksiflavan



## CHAPTER I INTRODUCTION

### A. Research Background

Natural products (NPs) has been widely used throughout the world for thousands of years to treat human diseases. The NPs are complex mixtures of hundreds of chemical constituents and as a result is difficult to evaluate and identify the active components that may be responsible for their efficacy (Fu, Yanwei *et al.* 2019). The NPs and its chemistries understanding led approaches and analyses in purifications, characterization, structure determination, functions, interrelational chemical and metabolic dynamics as well as vigorously diversified characteristics and pharmacology based usage and roles led to streamlining of the advancements in the farther understanding and contributions to the discipline which is seeing an unprecedented growth in terms of knowledge of the more complex products and their implications in understanding and unraveling the superior analytical, bioengineering and medicinal uses (Khan, 2018).

Atun (2014) stated that the development of natural product research has progressed more rapidly with the discovery of chromatographic separation techniques and spectroscopic molecular structure determination in the mid 20<sup>th</sup> century. By using this method, several structures of bioactive compounds have been found, for example the discovery of alkaloids such as vinblacin and vincristine from *Catharanthus roseus* plants as a cancer drug or the discovery of taxol from the *Taxus brevifolia* plants as a drug of uterine cancer. This prompted pharmaceutical companies to explore the bioactive compounds from plants as a lead compound for the discovery of new drugs. Nowadays, more than 30% drug reagents on the market are the natural products compound. Thus, there will be more new drugs that come from nature, both from plants and animals or organisms.

*Crinum* plants are one of the interesting types of plants used as an object in natural products research. The genus *Crinum* belongs to the *Amaryllidaceae* family and comprises approximately 160 species distributed throughout the tropics and warm temperate regions of the world, mainly in Asia, Australia, Africa and America. The *Crinum* genus have commercial, economical and medicinal importance. Hybridization of *Crinum* plants is widespread. Besides its popularity as an ornamental garden plant with beautiful blossoms, the plant attracts considerable attention due to various medicinal properties as antitumor, immunostimulating, analgesic, antiviral, antibacterial, and antifungal. Several species are cultivated as ornamentals and for medical purposes. The plant has been used in the folk medicine of many countries (Tram, Nguyen Thi Ngoc *et al.* 2002).

*Crinum* as a type of plant that commonly used in the medical sector has many chemical constituents which are spread from the bulbs, stem, leaves and flowers. Based on the review of the pharmacology of *Crinum* species, this genus has yielded more than 170 different compounds, most of which are alkaloids (Fennell, 2001). Refaat (2013) had reviewed, non-alkaloidal constituents contain in *Crinum* plants. The non-alkaloidal constituents contain in *Crinum* are flavonoids, chromones, coumarins, ionones, sterols, triterpenes, hydrocarbons, alcohols, aldehydes, ketones, esters, ethers, and carbohydrates, and the most common compound found in non-alkaloidal groups are flavonoids. Zuhra (2008) stated that flavonoids are part of phenolic or polyphenolic compounds that function as antioxidants. Flavonoids can reduce the free radicals and act as anti-free radicals. Whereas, Asih (2009) stated that isoflavones in flavonoid groups can be used as anti-cancer by inhibiting the growth of cancer cells.

One of the *Crinum* species which is possible to contain flavonoid compounds is *Crinum amabile* Donn., the flower of the family of *Amaryllidaceae* and has the common name as Giant Spider Lily. It has dark green strap like leaves may be more than 3 feet long

by 4 inches wide. The flowers are shaped like tubes that flair opens into a crown of narrow petals. The petals are white with a pink longitudinal stripe on the underside. Red and pink fragrant flowers sit atop a succulent, cylindrical flower stalk that is 1 to 3 feet tall with a 6 inch long floral tube bears 6 petals and sepals, and rosy stamens from the throat of this tube. This flower has many functions as a drug in medical use. Tram *et al.* (2002) said that in the Vietnamese folk medicine, *Crinum amabile* Donn. was used as an emetic, rheumatism and earache. Besides that, the pharmacological effects are efficacious as neutralizing toxins (antidotes), worm medicine (antelmintic), stimulates the boils, eliminates swelling (antising), and relieves pain (analgesics).

*Crinum amabile* Donn. flowers or known as *Plub Plueng* in Thailand are usually used for the Thailand's annual Loy Krathong festival in November. Considering the application of this plant in medical sector, the research is carried out to isolate the flavonoids contained in this plant. This is a cooperative research conducted with Assoc. Prof. Dr. Kanda Panthong who has extracted Thai's *Crinum amabile* Donn. leaves. This research work on the isolation process of these extract to get the pure compound of flavonoids as a natural product on it that can be used for medical drugs. The process is carried out using chromatography techniques and the compound characterized with Nuclear Magnetic Resonance (NMR).

## **B. Scopes**

The scopes of this research are,

1. The extract used in this research came from the leaves of *Crinum amabile* Donn.
2. PL-3-F18 and PL-3-F19 were the CH<sub>2</sub>Cl<sub>2</sub> extract used in this research
3. Instrumentations used in this research were column chromatography, thin layer chromatography (TLC), preparative-thin layer chromatography (P-TLC), and nuclear magnetic resonance (NMR)

### C. Objectives

The objectives of this research are,

1. Separate the flavonoid compounds from *Crinum amabile* Donn. leaves
2. Determine the kind of flavonoid compound on the *Crinum amabile* Donn. leaves and predict its structure elucidation



## **CHAPTER V**

### **CONCLUSION AND RECOMMENDATION**

#### **A. Conclusion**

Based on the research that has been conducted, it can be concluded that,

1. The method that can be used to separate the flavonoid compounds from *Crinum amabile* Donn. leaves is chromatographic techniques such as column chromatography, thin layer chromatography, and preparative thin layer chromatography.
2. Based on the NMR analysis, 10 types of proton hydrogen were found in this compound and 1 methoxy group and that is correlated to 4-Hydroxy-7-methoxyflavan

#### **B. Recommendation**

Based on the development of research related to natural products, the author suggest that further research can be carried out to test the bioactivity of 4-Hydroxy-7-methoxyflavan, so in the few years from now it can be applied in the medical world.



## REFERENCES

- Afroz, Sumona., M. Oliur Rahman and Md. Abdul Rahman 2018. Taxonomic Revision of the Genus *Crinum* L. (Liliaceae) of Bangladesh. *Bangladesh Journal Plant Taxonomic* 25(2), 257-271
- Ahuja, Satinder. 2003. *Chromatography and Separation Science*. Academic Press – Elsevier, USA
- Atun, Sri. 2014. Metode Isolasi dan Identifikasi Struktur Senyawa Organik Bahan Alam. *Jurnal Konservasi Cagar Budaya Borobudur*, Vol. 8(2), 53-61
- Ballamal G. and Saravana Kumar A. 2014. A Review on Basic Chromatographic Techniques. *Indian Journal of Pharmaceutical Science & Research*, Vol. 4, 221-238
- Braithwaite, A and Smith, F. J. 1995. *Chromatographic Methods*. Kluwer Academic Publishers, London
- Brown, William H. and Thomas Poon. 2011. *Introduction to Organic Chemistry, International Student Version Fifth Edition*. Asia: Wiley
- Brown, William H., Brent L. Iverson, Eric V. Anslyn, Christopher S. Foote, and Bruce M. Novak. 2012. *Organic Chemistry 7th Edition*. USA: Wadsworth Cengage Learning
- Cannel, R. J. P. 1998. *Natural Product Isolation*. Humana Press, Totowa
- Christian, Gary. D. 1994. *Analytical Chemistry*, Fifth Edition. University of Washington, John Wiley & Son, USA
- Dar, Refaz Ahmad *et al.* 2017. Natural Product Medicine: A Literature Update. *The Journal of Phytopharmacology* 6(6), 340-342
- Fennel, C. W. and J. Van Staden. 2001. *Crinum* Species in Traditional and Modern Medicine. *Journal of Ethnopharmacology* 78, 15-26
- Fu, Yanwei., Jiaoyang Luo, Jiaan Qin and Meihua Yang. 2019. Screening Techniques for the Identification of Bioactive Compounds in Natural Products. *Journal of Pharmaceutical and Biomedical Analysis*
- Grotewold, Erich. 2006. *The Science of Flavonoids*. USA: Springer
- Hagerman, A. E. 2002. *Condensed Tannin Structural Chemistry*. Department of Chemistry and Biochemistry, Miami University, Oxford
- Indraswari, Arista. 2008. *Optimasi Pembuatan Ekstrak Daun Dewandaru (Eugenia uniflora L.) menggunakan Metode Maserasi dengan Parameter Kadar Total Senyawa Fenolik dan Flavonoid*. Undergraduate Thesis. Universitas Muhammadiyah Surakarta
- Istiqomah. 2013. *Perbandingan Metode Ekstraksi Maserasi dan Sokletasi terhadap Kadar Piperin Buah Cabe Jawa (Piperis retrofracti Fructus.)*. Undergraduate Thesis. UIN Jakarta
- Kemp, William. 1987. *Organic Spectroscopy*. Macmillan Education Ltd, Hampshire
- Khan, Riaz. A. 2018. Natural Products Chemistry: The Emerging Trends and Prospective Goals. *Saudi Pharmaceutical Journal* 26, 739-753

- Khopkar, S. M. 1990. *Konsep Dasar Kimia Analitik*. UII Press, Yogyakarta
- Koirewoa, Y. A., Fatimawali and W. I. Wiyono. 2012. Isolasi dan Identifikasi Senyawa Flavonoid dalam Daun Beluntas (*Pluchea indica* L.). *Research Report, FMIPA UNSRAT Manado*
- Kumar, Sanjeet., K. Jyotirmayee and Monalisa Sarangi. 2013. Thin Layer Chromatography: A Tool of Biotechnology for Isolation of Bioactive Compounds from Medical Plants. *International Journal of Pharmaceutical Sciences Review and Research* 18(1), 126-132
- Nichols, Lisa. 2019. *Mixed Solvents*. Chemistry LibreTexts. Accessed 19 September 2019. <[https://chem.libretexts.org/Bookshelves/Organic\\_Chemistry/Book%3A\\_Organic\\_Chemistry\\_Lab\\_Techniques\\_\(Nichols\)/3%3A\\_Crystallization/3.3%3A\\_Choice\\_of\\_Solvent/3.3F%3A\\_Mixed\\_Solvents](https://chem.libretexts.org/Bookshelves/Organic_Chemistry/Book%3A_Organic_Chemistry_Lab_Techniques_(Nichols)/3%3A_Crystallization/3.3%3A_Choice_of_Solvent/3.3F%3A_Mixed_Solvents)>
- Mabry, Tom J., Kenneth R. Markham and Michael Barrie Thomas. 1970. *The Systematic Identification of Flavonoids*. New York: Springer
- Mathesius, Ulrike. 2018. Flavonoids Functions in Plants and Their Interactions with Other Organisms. *Plants* 7(30)
- Oxtoby. 2001. *Prinsip Dasar Kimia Modern*. Jakarta: Erlangga
- Panthong, Kanda., Yuranan Srisud, Vatcharin Rukachaisirikul, Nongporn Hutadilok-Towatana, Supayang Piyawan Voravuthikunchai and Supinya Tewtrakul. 2013. Benzene, Coumarin, and Quinolinone Derivatives from Roots of *Citrus hystrix*. *Phytochemistry* 88, 79-84
- Pham, Lang Huong., Werner Döpke, Jürgen Wagner and Clemens Mügge. 1998. Alkaloids from *Crinum amabile*. *Phytochemistry* 48(2), 371-376
- Prabawati, Susi Yunita., Arifah Khusnuryani, and Khamidinal. 2017. Solvent Free Synthesis of Chalcone as Antibacterial Substance. *ALCHEMY Jurnal Pendidikan Kimia* 13(1), 95-102
- Refaat, John., Mohamed S. Kamel, Mahmoud A. Ramadan and Ahmed A. Ali. 2012. Crinum; An Endless Source of Bioactive Principles: A Review. Part 1-Crinum Alkaloids: Lycorine Type Alkaloids. *International Journal of Pharmaceuticals Sciences and Research* 3(7), 1883-1890
- Refaat, John., Mohamed S. Kamel, Mahmoud A. Ramadan and Ahmed A. Ali. 2013. Crinum; An Endless Source of Bioactive Principles: A Review. Part 1V: Non-Alkaloidal Constituents. *International Journal of Pharmaceuticals Sciences and Research* 4(3), 941-948
- Sastrohamidjojo, Hardjono. 2001. *Spektroskopi*. Liberty, Yogyakarta
- Skoog, D. A. 1998. *Principles of Instrumental Analysis*, Fifth Edition. Brooks/cole-Thomson Learning, USA
- Susanty and Fairus Bachmid. 2016. Perbandingan Metode Ekstaksi Maserasi dan Refluks terhadap Kadar Fenolik dari Ekstrak Tongkol Jagung (*Zea mays* L.). *KONVERSI Vol.* 5(2), 87-93
- Tram, Nguyen Thi Ngoc *et al.* 2002. *Crinum* L. (Amarillydaceae). *Fitoterapia* 73, 183-208

- Wing, R. E. and J. N. BeMiller. 1972. Preparative Thin-Layer Chromatography. *Separation and Analysis*, 60-64
- Yulianingtyas, Aning. and Bambang Kusmartono. 2016. Optimasi Volume Pelarut dan Waktu Maserasi Pengambilan Flavonoid Daun Belimbing Wuluh (*Averrhoa bilimbi* L.). *Jurnal Teknik Kimia Vol. 10 (2)*, 58-64
- Zuhra, Cut Fatimah., Juliati Br. Taringan and Helince Sihotang. 2008. Aktivitas Antioksidan Senyawa Flavonoid dari Daun Katuk (*Sauropus androgynus* (L) Merr.). *Jurnal Biologi Sumatera*, 3(1), 7-10

